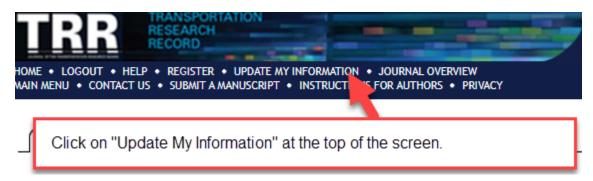
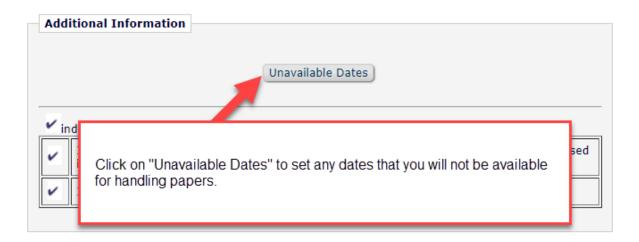
Setting Unavailable Dates



On the next screen, scroll down to "Additional Information."





Add Unavailable Date

Please enter the dates that you are unavailable. This information will be taken into consideration when your assistance is desired. You may also enter details of up to three people who the publication may contact in your absence.

Cancel

Submit

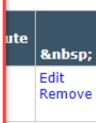
pk	ease Enter the Following					
PI	ease Enter the ronowing					
				Insert 9	Special Character	
	Start Date:		(mm/dd/yyyy)			
	End Date:		(mm/dd/yyyy)			
	Reason:					
	Enter the start and end da "Submit" to finish setting Please note - you must ha	this.			lude a reason if y	you wish. Press

Edit Unavailable Dates

Start Date		Reason	F S
Oct 24, 2019	Oct 28, 2019	On vacation	

This is what it looks like once you've entered dates. If you need to edit the dates afterward, you would press the "Edit" link to the right.

Press the close button below to close the window.



Add New Unavailable Date

Close